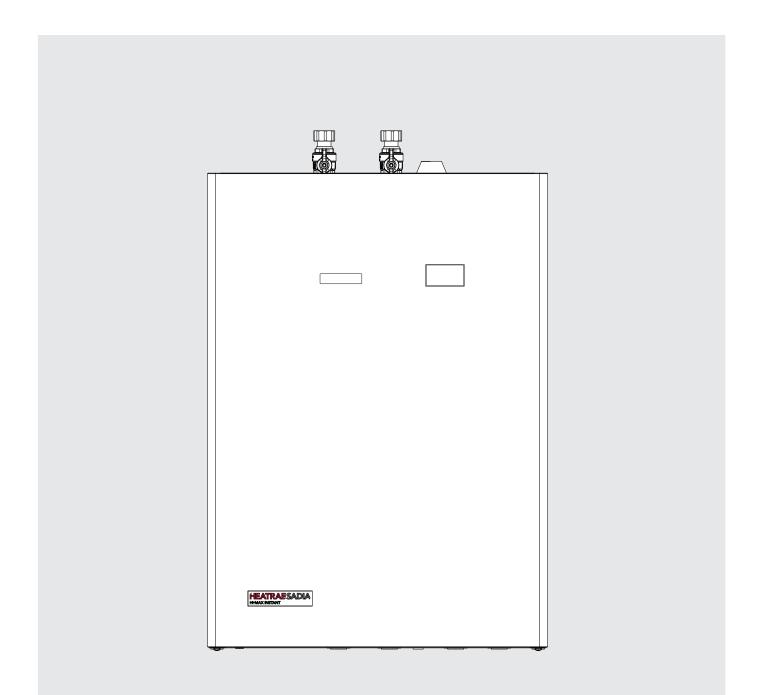


HI-MAX INSTANT Indirect HIU Casing Assembly Instructions

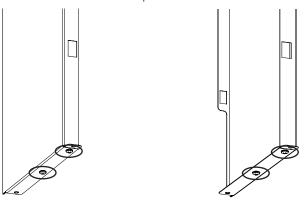


IMPORTANT

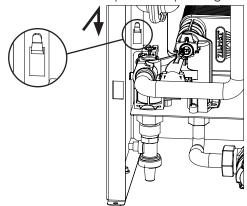
Please read and understand these instructions before starting work
Please leave this leaflet with the user after installation

1. Casing Instructions

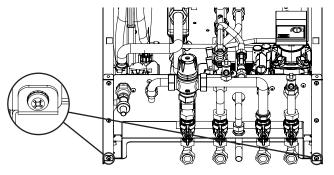
1) Fit two M5 button head screws with star washers in the bottom of each side panel.



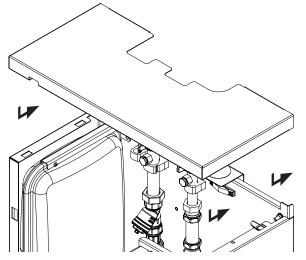
2) Fit right and left hand side panels by locating onto the hooks on the back plate and pushing downwards.



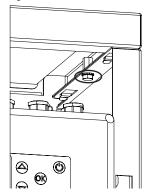
3) Fix the two side panels to the back lower tabs on the back plate using two M5 button head screws and star washers.



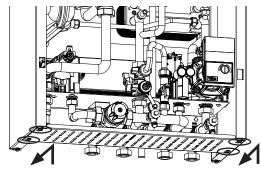
4) Fit top panel by sliding latches in the top panel backwards through holes in the top of the side panels.



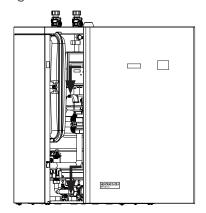
5) Fix the top panel to the right hand side panel with a M5 hex bolt and star washer using a spanner. **This is for earth continuity.**



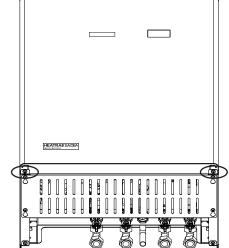
6) Slide the key holes slots in the bottom panel over the screws with star washers fitted earlier in the bottom of the side panels. Then tighten the screws complete with star washers to secure the bottom panel



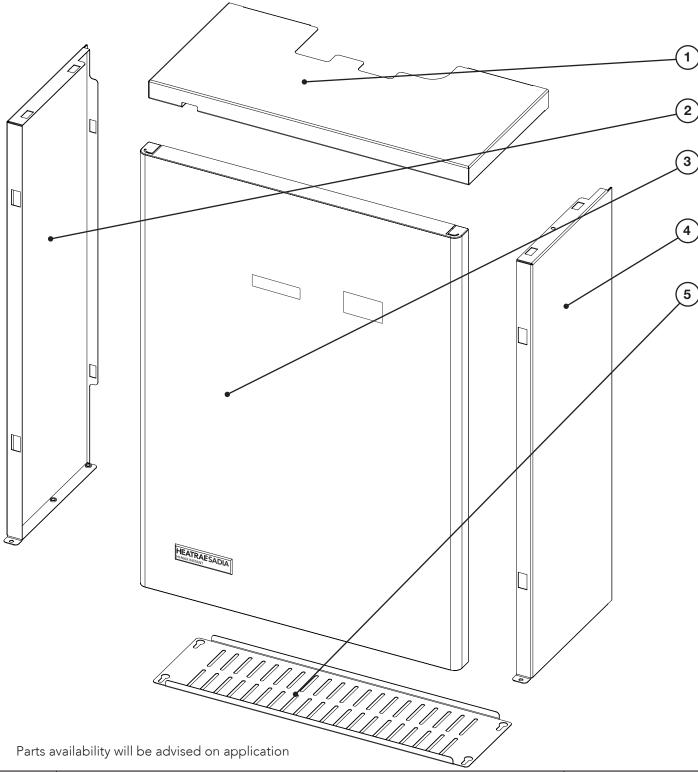
7) Fit the front panel by hooking the latches in the front panel into the holes at the front of the side panels and then pushing downwards.



8) Fix the front panels to the lower tabs on the side panels using two M5 button head screws and star washers.



2. Spares



Ref	Part Description	Spare Part Number
1	HI-MAX INSTANT ID HIU casing top cover	7033719
2	HI-MAX INSTANT ID HIU casing LHS cover	7033720
3	HI-MAX INSTANT ID HIU casing Front cover (Security)	7033721
	HI-MAX INSTANT ID HIU casing Front cover (Standard)	95608100
4	HI-MAX INSTANT ID HIU casing RHS cover	7033722
5	HI-MAX INSTANT ID HIU casing bottom cover	7033723
Not Detailed	Fixings/screws pack for HIU covers. (Security)	7033724
	Fixings/screws pack for HIU covers. (Standard)	95605135

HEATRAESADIA

SMARTER I CLEANER I WARMER

Electric Water Heating Co. 2 Horsecroft Place Pinnacles Harlow Essex CM19 5BT Tel: 0845 0553811

E-Mail: sales@ewh.co.uk

SPD
Special Product Division
Units 9 & 10
Hexagon Business Centre
Springfield Road
Hayes
Middlesex UB4 0TY
Tel: 020 8606 3567

Parts Center Tel: 0344 292 7057 www.partscenter.co.uk

Newey & Eyre Unit 3-5 Wassage Way Hampton Lovett Ind. Estate Droitwich, Worcestershire WR9 0NX Tel: 01905 791500

UK Spares Ltd Unit 1155 Aztec West Almondsbury Bristol BS32 4TF Tel: 01454 620500

Fax: 01905 791501

Alternatively contact your local supplying merchant or wholesale branch or use our online stockist finder at www.interpartspares.co.uk

SPECIFICATION ADVICE HOTLINE

t | 01603 420220 e | specifier@heatraesadia.com

AFTER SALES SERVICE

t | 0344 871 1535 e | customer.support@heatraesadia.com w | heatraesadia.com



OUR NATIONWIDE NETWORK OF CUSTOMER SUPPORT ENGINEERS

Heatrae Sadia has its very own dedicated nationwide network of highly trained customer support engineers so you can have peace of mind that we're always here to help.

PRODUCT RANGE

Full specification details on all our products are available to download from our website.

To support our corporate responsibility and sustainability charters and reduce our printed material we encourage you to download product brochures from our website.

In designing these files we have taken into account the need to access data on screen.

If you would like to receive a printed copy of our full product catalogue please call our literature hotline on 01603 420127.

Heatrae Sadia Heating may introduce modifications to their products from time to time. Consequently, the details given in this brochure are subject to alteration without notice.

Please follow us online:







PN 7033694 Issue 04

© Heatrae Sadia 2016