




# **PUMPS & MACERATORS**

2017/18



# Saniflo - the facts

Saniflo macerator pumps and lifting stations reduce waste to liquid form and discharge through small-bore pipework to a soil stack or sewer.

This means real economies in labour and structural work by eliminating conventional four inch gravity discharge pipework. Saniflo units activate automatically when the cistern is flushed.

The units are quiet and economic to use and are simply connected to the domestic electrical supply, via an unswitched fused spur. The units are specifically designed for use in damp and steamy conditions and the powerful induction motors are sealed for life.

Thermal overload cut-outs are fitted to help protect them from abuse. Only the highest quality, non-corroding materials and components are used. Moving parts are minimised for maximum reliability and durability.

European standards apply to all our products in the domestic range: EN 12050-2 (Pumps) and EN 12050-3 (Domestic macerators).

All our products are designed and manufactured in France and rigorously tested in our factory. We have years of experience in the market, constantly refining and improving our technology and we are confident on their reliability.

As part of the SFA Group, Saniflo are committed to an integrated quality and environmental management system and our business and factory complies with ISO 9001 and ISO 14001.

# Not sure which Saniflo unit to specify?

Lift the flap for a full ready-reference guide as to which of our units is best suited to your specific installation.





## Saniflo Limited

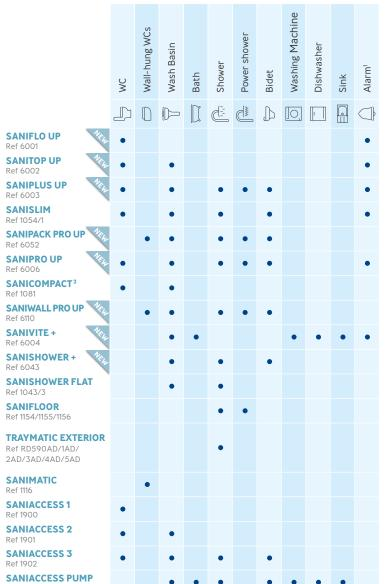
Howard House, The Runway, South Ruislip Middlesex HA4 6SE, United Kingdom

Tel 020 8842 0033 Fax 020 8842 1671 Web www.saniflo.co.uk

As our policy is one of continuous product improvement we reserve the right to alter product specification without notice. All information in this publication is given in good faith. No responsibility can be accepted for any errors, omissions or incorrect assumptions.  $12/17\,31541UK$ 

# PRODUCT SELECTOR

All of our units can be used in any of these situations: Basement, Ground Floor, Upper Floor, Loft/Attic — just choose the right product for your installation...







<sup>&</sup>lt;sup>1</sup> Sanialarm can be fitted to these units if required.

# **CONTENTS**



Our product range has been divided into Domestic and Commercial categories to make it simple to find the product you're looking for, quickly and easily.

		DOMESTIC
6001	SANIFLO UP	04
6002	SANITOP UP	05
6003	SANIPLUS UP	06
1054/1	SANISLIM	07
6052	SANIPACK PRO UP	08
6006	SANIPRO UP	09
1081	SANICOMPACT	10
6110	SANIWALL PRO UP	11
6004	SANIVITE +	12
6043	SANISHOWER +	13
1043/3	SANISHOWER FLAT	14
1154/1155/1156	SANIFLOOR	15
1143/1144/1145	TRAYMATIC EXTERIOR	16
1116	SANIMATIC	17
1900/1901/1902	SANIACCESS 1, 2 & 3	18-19
1903	SANIACCESS PUMP	20

	SANIC	ONDENS
1082/2	SANICONDENS BEST	21
1082/5	SANICONDENS PRO	22
1133	SANICONDENS ECO	23
1082/4	SANINEUTRAL	22-23
1132	SANICONDENS CLIM PACK	24
1131/1134	SANICONDENS CLIM MINI & CLIM DECO	25

		ACCESSORIES	
1095	SANIALARM	26	
1085	SANIFLO CLEANSER/DESCALER	26	

# Our guarantee

Saniflo units are fully guaranteed for up to five years and backed by a nationwide service network of skilled and experienced engineers, see page 27.

Technical Advice / Spares: 020 8842 0033

Service Engineer Linkline: 0345 765 0011

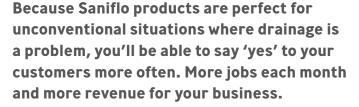
Please phone from a landline from the unit location in order to be connected to your local service engineer.

Visit our official website http://repairs.saniflo.co.uk for a full listing of service engineers by geographical area.

Our pumping systems are designed for the disposal of normal organic waste product, water or paper. They are not intended to replace kitchen waste or sanitary waste disposal units. As our policy is one of continuous improvement we reserve the right to alter product specifiction and price without notice. All information in this publication is given in good faith. No responsibility can be accepted for any errors, omissions or incorrect assumptions. Illustrations are diagrammatic and should be regarded only as indicative of technical requirements. All vertical pumping distances are measured from base of unit.

# www.saniflo.co.uk





A bath in the basement, a loo in the loft or a shower under the stairs! Wherever you need access to conventional drainage but there's none close by, Saniflo probably has a product to help you find a solution.

Having brought the macerator concept to the UK almost 40 years ago, we now have a huge range of over 30 products including macerator pumps, lifting stations and integrated sanitaryware; all designed to work with small bore pipework that's easy to install and run to the nearest soil pipe. You'll find they're now very quiet and unobtrusive in operation and with many slim-line models available; easy to hide away.

All our products are designed and manufactured in France and rigorously tested in our factory. We have a wealth of experience in the market – 55 years of continuous development and testing goes into each device – constantly refining and improving our products and we're so confident in their reliability they're guaranteed for 2 years with an additional 3 years for our new products. For more information on our guarantee policy please see opposite.

Saniflo UK also has a national network of over **100 service engineers** available to your customers supporting the product day in day out, meaning worry free installation for plumbers and end users.

All you need to do is think of the possibilities.



 $<sup>^{\</sup>rm 2}$  Sanicompact can be installed in locations with a minimum water supply pressure of 1.7 bar.

# THE (R)EVOLUTION CONTINUES

# **SANIFLO: PLUMBING THE POSSIBILITIES SINCE 1958**

- Market leader for macerators
- More efficient motors (only 400W)
- Easier accessibility for simple maintenance
- 5 years Extended Warranty

# **OUR NEW AND IMPROVED RANGE OF DOMESTIC MACERATORS** AND PUMPS HAS EVOLVED FOR A BETTER EXPERIENCE...





SANIPRO® UP See page 09

# **NEW** for conventional WC installations

- Stronger shock absorbers: reducing vibration and noise
- The quietest macerator range on the market 46 dB(A)

## Replace an existing Saniflo macerator

- Positioning, inlet and discharge pipework remain the same
- Replaces an existing product without changing the current installation pipework

# Sleeker models

• Sleeker designs that fit even more discretely behind a WC

# **NEW** for back-to-wall or wall hung WC installations

# Double access to the product

- Direct access to the tank in case of blockages
- Direct access to the electrical connections to change any used parts.

## **Quieter products**

• The quietest macerator range on the market - 48 dB(A) for Sanipack Pro Up and Saniwall Pro Up.



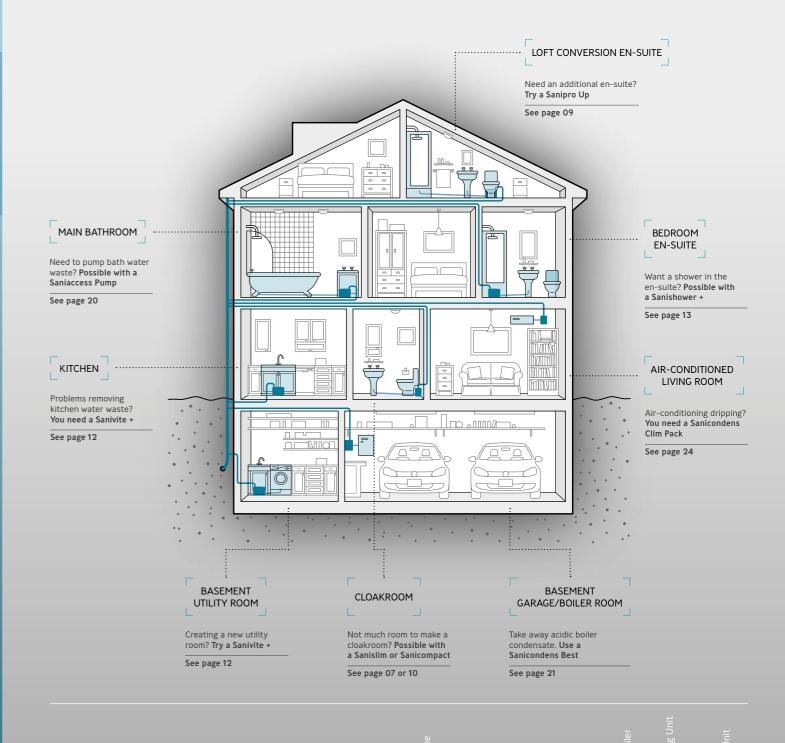
SANIPACK® Pro UP See page 08



SANIWALL® Pro UP See page 11

Conventional plumbing uses gravity to allow drainage to conveniently sited pipework and sewers. **But what if gravity isn't on your side?** What if drainage pipework is **inconveniently positioned**, perhaps when working in a loft or a basement?

Saniflo works **where convention doesn't.** The domestic range consists of 18 solutions for bathrooms and kitchens.



# SANIFLO® UP 🔓 🚨

Product Ref: 6001

The original macerator pump unit that allows installation of an extra WC almost anywhere when a conventional solution isn't possible.

# Why choose this product?

- Ideal for one WC
- Unobtrusive with a quiet motor
- Easy access for servicing and maintenance
- No need to change the pipework replaces existing Saniflo products
- Improved design of casing

# Vertical/horizontal performance



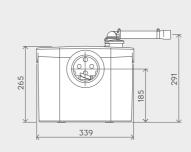


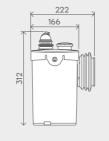
200mm depth required behind the WC











Discharge Pipework	
22 / 28 / 32mm	

Motor Power 400 Watts

Voltages 220-240 V/50 Hz Working Waste Water Temp

Product Weight 5.4kg

IP Rating IP44

# Discharge height (m) 8 7 6 5 4 3 2 1 0 0 20 40 60 80 100 Flow rate (I/min)

# SANITOP® UP 5 7 Q

Product Ref: 6002


Similar to the original Saniflo Up but allows connection of a WC and a wash basin to one macerator pump.

A great choice for a small cloakroom.

# Why choose this product?

- Unobtrusive with a quiet motor
- One top waste inlet
- Easy access for servicing and maintenance
- No need to change the pipework replaces existing Saniflo products
- Improved design of casing

# Vertical/horizontal performance



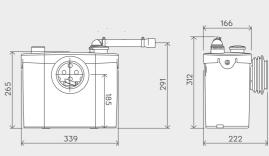


Up to 5 years warranty See page 27

200mm depth required behind the WC







Discharge Pipework 22 / 28 / 32mm

Motor Power 400 Watts

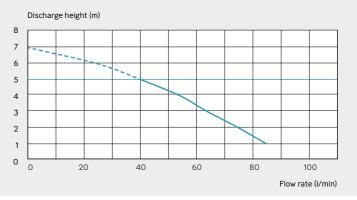
> **Voltages** 220-240 V/50 Hz

Working Waste Water Temp 35°C

Product Weight 5.4kg

Inlet Pipework 40mm

IP Rating



05

# SAMPLUS® UP & T P. P. P. P. P.

Product Ref: 6003

The Saniplus Up enables you to install an additional bathroom with ease. With two inlets and a greater tank capacity, the Saniplus Up can easily deal with a WC, wash basin, bidet and even the highest output power showers.

# Why choose this product?

- One unit deals with the waste from an additional bathroom
- Works with high output power showers
- Two side inlets and a greater tank capacity
- Easy access for servicing and maintenance
- No need to change the pipework replaces existing Saniflo products
- Improved design of casing

# Vertical/horizontal performance



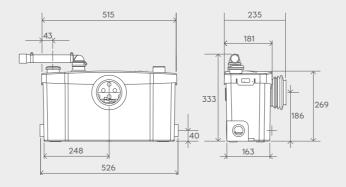


210mm depth required behind the WC









22 / 28 / 32mm	Discharge Pipework
	•

**Product Weight** 6.4kg

Motor Power 400 Watts

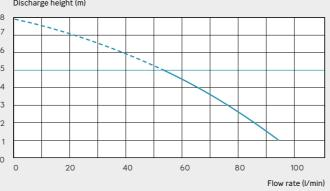
Inlet Pipework 40mm

Voltages 220-240 V/50 Hz IP Rating

IP44

Working Waste Water Temp 35°C

Discharge height (m)



# SANISLIM® & T P P

Product Ref: 1054/1

When you need slimline sanitaryware you need a macerator pump to match. Sanislim needs just 145mm depth behind the WC and, with an inlet either side, it can take waste from a WC, a shower, wash basin and bidet if required.

# Why choose this product?

- Designed to fit behind the latest slimline styles of WC
- Deals with all waste from a small bathroom
- Inlets either side of unit

## Vertical/horizontal performance

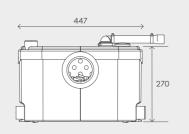


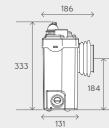
Only 145mm depth required behind the WC. Clearance of 320mm is required from floor level to the underside of a close coupled suite to accomodate the discharge elbow.











Discharge	Pipework

Motor Power 400 Watts

Voltages

220-240 V/50 Hz

Working waste Water Temp 35°C

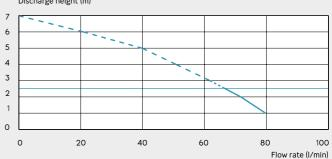
Product Weight 5.8kg

Inlet Pipework 40mm

IP Rating

IP44

## Discharge height (m)



# SANIPACK® Pro UP T T THE

Product Ref: 6052

Designed to be concealed from view, where back-to-wall or wall-hung sanitaryware is required, the extra slim Sanipack Pro Up can take waste from a WC, wash basin and shower. An ideal choice for a modern, sleek finish.

# Why choose this product?

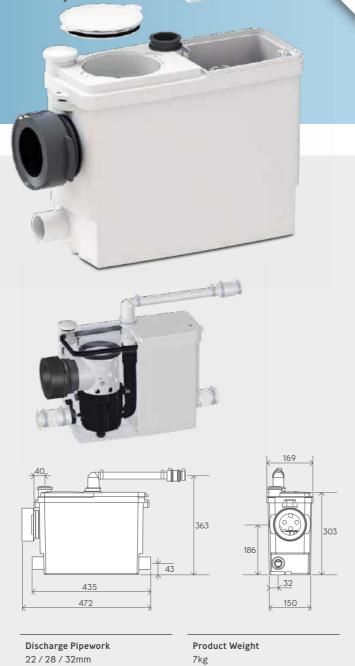
- Perfect solution for a complete shower room installation
- Ideally suited for fitted bathroom units
- Capacity to connect WC, wash basin, bidet and shower
- Easier access to both the tank and electrical connections.
- Quiet motor
- Extra slim dimensions

# Vertical/horizontal performance









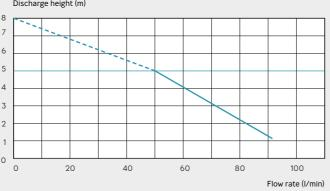
Motor Power 400 Watts

Voltages 220-240 V/50 Hz

35°C

Working Waste Water Temp

Discharge height (m)



Inlet Pipework

40mm

IP44

**IP Rating** 

# SANIPRO® UP & T PIN DE Q

Product Ref: 6006

The Sanipro Up is ideal for adding an en-suite. With two inlets the Sanipro Up can easily deal with a WC, wash basin, bidet and a power shower.

# Why choose this product?

- Compact, neat and unobtrusive
- Capacity for an en-suite installation
- Inlets either side of unit
- Easy access for servicing and maintenance
- No need to change the pipework replaces existing Saniflo products
- Improved design of casing

# Vertical/horizontal performance



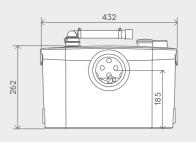


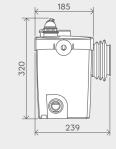
Up to 5 years warranty See page 27

210mm depth required behind the WC









Discharge Pipework 22 / 28 / 32mm

Motor Power 400 Watts

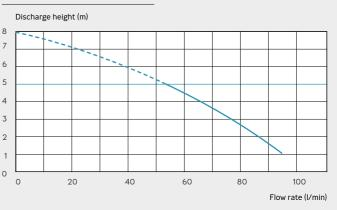
Voltages 220-240 V/50 Hz

Working Waste Water Temp 35°C

**Product Weight** 6.4kg

Inlet Pipework 40mm

IP Rating IP44



# SANICOMPACT® 5

Product Ref: 1081

A super-compact WC unit with a built in macerator that's perfect for small cloakrooms. It even features a wash-basin inlet and needs no cistern to make the most of the smallest spaces.

# Why choose this product?

- A WC with built in macerator
- Automatic push-button flush connected directly to the domestic water supply
- Needs no cistern
- Features a soft-close toilet seat
- Water saving flush system

# Vertical/horizontal performance





Requires a minimum dynamic pressure of 1.7 bar water supply pressure





Discharge Pipework 32 mm
Motor Power

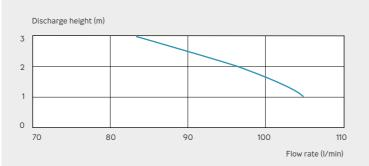
550 Watts Voltages

Working Waste Water Temp 35°C

220-240 V/50 Hz

**Product Weight** 23.2kg Double Flush 1.8 litre / 3 litres

IP Rating IP44



# SARIWALL® Pro UP - T - - -


Product Ref: 6110

With a built-in frame system designed to accommodate all types of wall-hung WC (not supplied), Saniwall Pro Up has a dual flush and an integral macerator pump. In addition to taking the waste from a WC there are two side inlets enabling a wash basin, shower and bidet to drain to the macerator.

# Why choose this product?

- Designed with Grohe cistern Technology
- Concealed unit ideal for use with built-in bathroom furniture
- Ideal for wall-hung WCs
- Built in frame system with an elegant glass wall covering
- Integrated dual flush cistern
- Adjustable feet allow variable heights of pan
- Two side inlets
- Flush plate included
- Easier access to both the tank and electrical connections.
- Quiet motor

# Vertical/horizontal performance





Saniwall Pro Up has been awarded AFISB (French Association of Bathroom Industries) WELLBEING certification, to recognise its contribution to helping people with reduced mobility.

Mounting centres for WC pan are 180-230mm

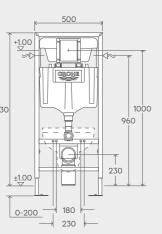


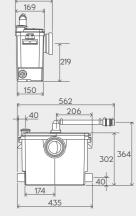






GROHE





**Product Weight** 

Inlet Pipework

15kg

40mm

IP44

IP Rating

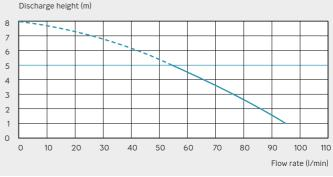
Discharge Pipework 22 / 28 / 32 mm

Motor Power 400 Watts

Voltages 220-240 V/50 Hz

Working Waste Water Temp 35°C

Discharge height (m)



# SANIVITE® + T I I I I I I


Product Ref: 6004

Ideally suited to a kitchen or utility room, Sanivite +'s powerful pump has four inlets for connection to domestic sinks or appliances. With compact dimensions, Sanivite + can be concealed in a kitchen unit or behind a demountable panel to give access for servicing.

# Why choose this product?

- Ideal for hot, soapy water
- Four inlets
- Powerful, quiet pump
- Low activation level (95mm)
- Compact for concealed installation

## Vertical/horizontal performance



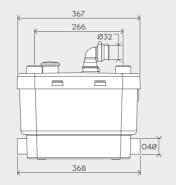


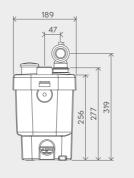
Up to 5 years See page 27











# Discharge Pipework

32 mm

Motor Power 400 Watts

Voltages

220-240 V/50 Hz

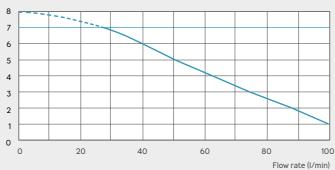
Working Waste Water Temp 35°C max 60°C

**Product Weight** 6.4kg

Inlet Pipework 40mm

**IP Rating** IP44

# Discharge height (m)



# SANISHOWER® + T Fine

Product Ref: 6043

The Sanishower + can be installed next to a shower tray with access for maintenance. Capable of pumping a standard electric or gravity mixer shower. Two inlets mean a wash basin can be added too.

# Why choose this product?

- Overcomes gravity drainage issues
- Allows basement showers
- Can be fitted next to shower tray
- Additional inlet for basin
- Includes integrated carbon filter
- Low activation level (65mm)

# Vertical/horizontal performance

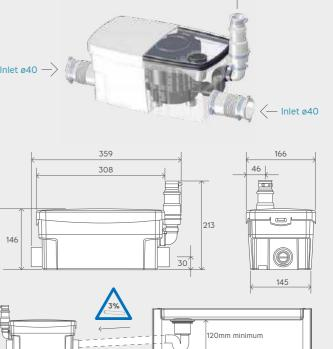




Up to 5 years See page 27







Discharge Pipework

22 / 32mm

Motor Power 400 Watts

Voltages 220-240 V/50 Hz

Working Waste Water Temp

**Product Weight** 3.5kg

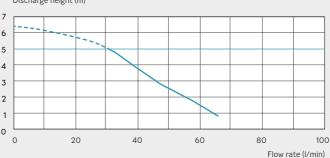
Inlet Pipework 40mm

**IP Rating** IP44

Activation Level 65mm

13

# Discharge height (m)



# SARISHOWER® FLAT

Product Ref: 1043/3

Ideal pumping solution for a low level shower tray. Capable of pumping a standard electric or gravity mixer shower. Two inlets mean a wash basin can be added too.

# Why choose this product?

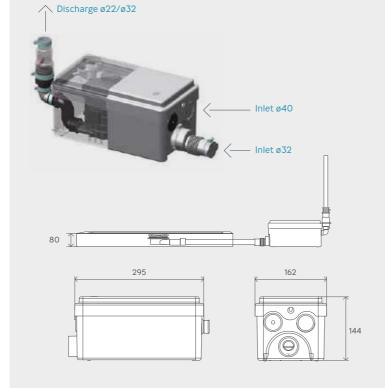
- Suits low-level shower trays of 80mm and over
- Overcomes gravity drainage issues
- Allows basement showers
- Additional inlet for basin
- Two part kit with Sanishower flat pump plus gully and waste
- Low level activation

## Vertical/horizontal performance





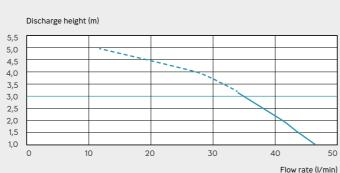




Discharge Pipework 22 / 32mm	
Motor Power	
250 Watts	

Voltages 220-240 V/50 Hz

Working Waste Water Temp 35°C Product Weight 3.7kg IP Rating



IP44

# 

Product Ref: 1154/1155/1156

Designed specifically where floor drainage is required but where space underneath is very limited e.g. wet rooms. This two part kit with a powerful shower waste pump and a choice of three waste designs can pump up to 3m vertically as well as 30m horizontally. Higher flow rate means it can be used with powerful 'rain head' showers.

# Why choose this product?

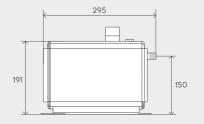
- Suits wet rooms and low level shower trays
- Ideal for high flow applications
- Pump and waste inlet can be up to 3m apart horizontally
- Dual function sucks waste up from the gully and pumps waste water away up to 3m vertically or 30m horizontally
- Pump can be sited up to 300mm above the gully
- All gully types are 90mm in diameter

## Vertical/horizontal performance





- 1 Ref 1154: With shower waste for tiled floor Height 68mm
- 2 Ref 1155: With shower waste for vinyl floor Height 68mm
- 3 Ref 1156: With shower waste for trays Height 63mm







Motor Power 400 Watts

Voltages 220-240 V/50 Hz

Working Waste Water Temp 35°C

Product Weight Sanifloor 1 - 7.9kg

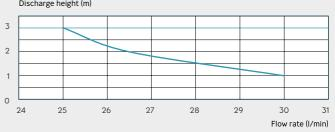
Sanifloor 2 - 7.9kg

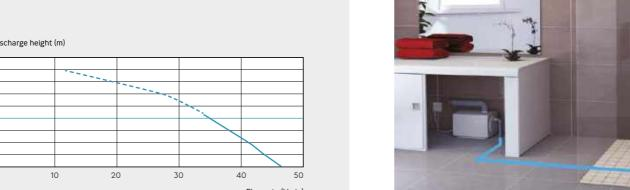
Sanifloor 3 - 7.7kg

15

IP Rating

# Discharge height (m)





# TRAYMATIC® EXTERIOR

Product Ref: RD590AD/RD591AD/RD592AD/RD593AD/ RD594AD/RD595AD

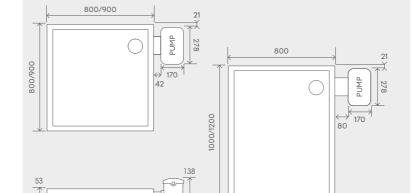
This low profile shower tray is equipped with an external wastewater pump, making it an ideal solution for installing a shower almost anywhere with minimal disruption, as no excavation is required. Tray height is only 53mm for easy access.

# Why choose this product?

- Low level shower tray for ease of access for the less abled
- External waste water pump
- Minimal disruption
- Maximises options for shower location
- No excavation required
- Anti-slip surface

# Vertical/horizontal performance





Discharge Pipework 22/32 mm Motor Power

250 Watts

TRAYMATIC® Exterior

RD590AD - 800 x 800 x 53mm

RD591AD - 900 x 900 x 53mm

RD592AD - 1000 x 800 x 53mm RH

Voltages 220-240 V/50 Hz

Working Waste Water Temp 35°C

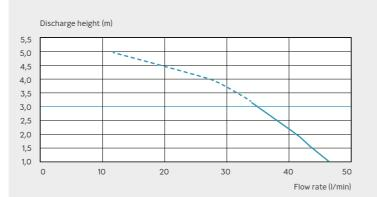
RD593AD - 1000 x 800 x 53mm LH

RD594AD - 1200 x 800 x 53mm RH

RD595AD-1200 x 800 x 53mm LH

Product Weight 3.5kg (pump only)

IP Rating IP44



# SANIMATIC® =

The **Sanimatic** is designed to make life easier for anyone with limited mobility. This ingenious toilet system gives the user adjustable height control to accommodate any accessibility requirements and includes remote flushing to remove the need to twist around.

# Why choose this product?

- Easy to install in as little as 2 hours for one person
- Compatible with most wall-hung bowls (not included)
- 37cm range of travel even when seated
- Allows easier sitting and standing
- Supports weights of up to 150kg
- Simple to use remote control panel, removes need to twist for flushing
- Stylish, neutral design integrates with bathroom décor
- Unit panel can be personalised: painted, framed or semi-recessed
- Suits horizontal and vertical discharge connection
- Optional armrests available
- Can be combined with a Sanipack Pro Up macerator





Motor Power 200 Watts

Voltages

220-240 V/50 Hz

Amplitude of Movement 370mm. Low of 380mm to a high of 750mm

Operation

By hard wired remote control handset

# Cistern

6L with push button flush or via the handset

## Mobile Panel In white ABS, can be painted

**Motorised Frame** Treated steel with lifting

# Pan

Fixing axis 180-230mm

capability of 150kg

# SANI 4CCESS® 1 2 3

Products Ref: **1900/1901/1902** 

Designed to provide easy access for en-suite bathroom applications, convenient covers allow you to service and maintain the macerator without having to remove it.

Suitable for new installations.

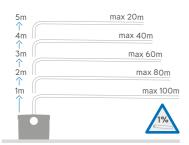


# Why choose this product?


- Easy service access
- Suitable for one WC only
- Easy maintenance without removal of unit
- Suitable for new installations
- Quiet technology

Saniaccess is primarily intended for new installations as the inlet and outlet positions vary from other Saniflo models.

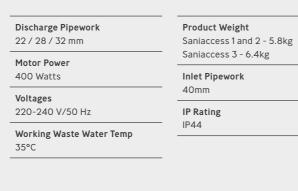
# Vertical/horizontal performance

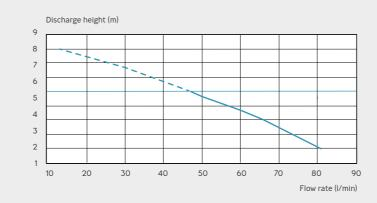






- A Direct access to the basket in case of blockage due to misuse
- **B** Direct access to electric components

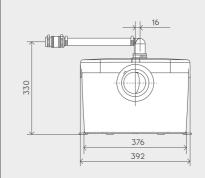




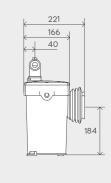
SANI ACCESS® 1

SANI ACCESS® 2

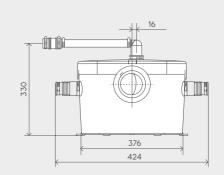
Sani access•3 F T P

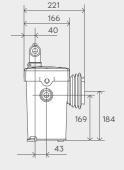


SANI ACCESS® (1)

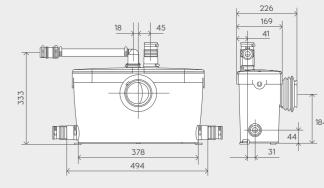


# SANI (ACCESS® 2)





# SANI ACCESS® (3)



# SANI ACCESS® (\*\*\*) T F = = [ ] [ ]

Product Ref: 1903

Designed to provide easy access for grey water pumping applications such as kitchens and utility rooms. Convenient covers allow simple service and maintenance of the pump without having to remove it.

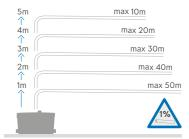
Suitable for new installations.

# Why choose this product?

- Easy service access
- Suitable for grey water
- Easy maintenance without removal of unit
- Suitable for new installations
- Quiet technology
- Two side inlets and optional top inlet

Saniaccess Pump is primarily intended for new installations as the inlet and outlet positions vary from other Saniflo models.

## Vertical/horizontal performance



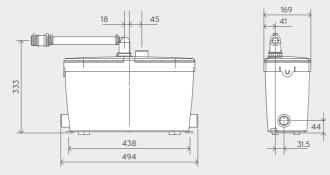




## Double access:

- A Direct access to the basket in case of blockage due to
- B Direct access to electric components





Discharge	Pipework	
=-		

32 mm

Motor Power 400 Watts

Voltages

220-240 V/50 Hz

Discharge height (m)

Working Waste Water Temp 75°C

**Product Weight** 6.4kg

Inlet Pipework 40mm

IP Rating IP44



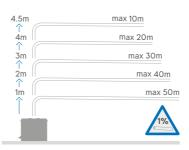
Product Ref: 1082/2

The Sanicondens® Best is specifically designed for disposal of acidic concentrate from boilers and other water producing equipment such as air conditioning units, refrigeration units and dehumidifiers etc. Incorporates a pH neutralising granule tray and includes a non-return valve and 6m flexible discharge pipe.

# Why choose this product?

- Designed to dispose of acidic condensate
- 2 litre tank
- Integrated pH neutralising granule tray
- Four entry points
- Working temperature of 35°C. Will handle temperatures up to 80°C for short periods and a minimum pH of 2.5

# Vertical/horizontal performance



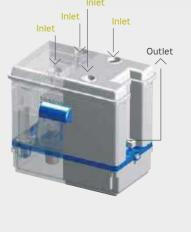
# Sanicondens Best

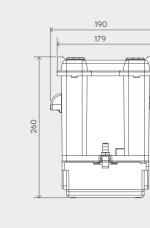
The tank of the Sanicondens Best has a float which controls the pump. When the condensate gathers in the tank the pump is activated. The product has its own  $neutralization\ tray\ to\ adjust\ the\ pH\ of\ the\ acidic\ water\ from\ the\ condensing\ boiler.$ Sanicondens Best is also fitted with a second float that can control an alarm.

# Accessories supplied with the product:

Non-return valve, wall fixing kit, 2 inlet adaptors, connection for an alarm, 2 metres of electric cable, 6 metres of drainage pipe.







21

### Discharge Pipework 8mm

280.5

Motor Power

60 Watts

Flow Rate 342L/h

Voltages 220-240 V/50 Hz

**Tank Volume** 2L

# **Working Waste Water Temp** 35°C/Max 80°C (intermittent)

## **Product Weight** 2.6kg

Inlet Pipework

28mm

IP Rating IP20

# Discharge height (m)



www.saniflo.co.uk

Flow rate (I/min)

# SANICONDENS® Pro








Product Ref: 1082/5

The Sanicondens® Pro is specifically designed for disposal of acidic as air conditioning units, refrigeration units and dehumidifiers etc.

## Why choose this product?

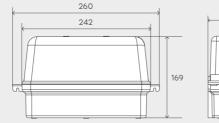
- Designed to dispose of acidic condensate
- 2 litre tank
- Two entry points
- Working temperature of 35°C. Will handle temperatures up to 80°C for short periods and a minimum pH of 2.5
- For use where a neutralising tray is not required
- Supplied with 2m of electric cable and 6m of drainage pipe

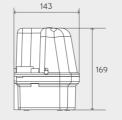
# Vertical/horizontal performance











## Discharge Pipework 8/11mm

**Motor Power** 60 Watts

Flow Rate 342L/h

220-240 V/50 Hz

Voltages

Tank Volume 2L

## Working Waste Water Temp 35°C/Max 80°C (intermittent)

**Product Weight** 2kg

Inlet Pipework 28mm

IP Rating IP20

# SANICONDENS® Eco

Why choose this product?

• Working temperature of 35°C.

1 litre tank

Four entry points

• Designed to dispose of acidic condensate

Will handle temperatures up to 80°C for

short periods and a minimum pH of 2.5

Vertical/horizontal performance

• For use where a neutralising tray is not required

max 15m

max 20m

max 30m

max 40m

• Supplied with 2m of electric cable and 6m of drainage pipe

of acidic concentrate from boilers and other water

producing equipment such as air conditioning units, refrigeration units and dehumidifiers etc. Similar to Sanicondens Best®, but has a smaller tank capacity.



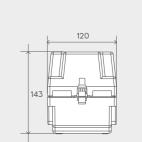


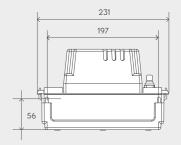












## Discharge Pipework 8/11mm

Motor Power 60 Watts

Flow Rate 342L/h

Voltages 220-240 V/50 Hz



**Product Weight** 1.3kg

Inlet Pipework 28mm

IP Rating IP20

## Discharge height (m)



# SANINEUTRAL ... &













# Why choose this product?

- Designed to neutralise the acidic concentrate from a boiler
- Suitable for condensing boilers up to 50kW
- · Replaceable neutralising granule packs
- Easy maintenance and fits on the wall or floor
- Top or side entry options

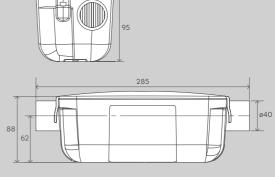
Discharge Pipework 40mm

Working Waste Water Temp 60°C

Tank Volume 1.2kg

**Product Weight** 1.7kg

Inlet Pipework Top 32mm / Side 40mm





23

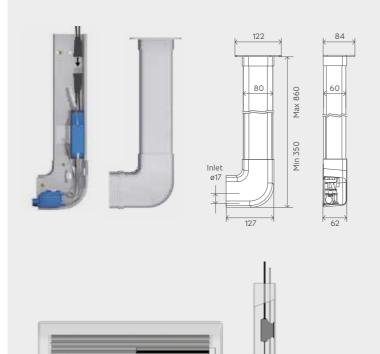
# SANICONDENS® Clim Pack

The Sanicondens® Clim Pack has been specifically designed to expel the condensate from air conditioning units. The pack contains the Clim Mini pump plus trimmable trunking for a neat finish.



- Designed for air conditioning units
- Supplied with trunking that can be trimmed to size
- Very quiet operation







Discharge Pipework 8.5/10.5mm

Motor Power

22 Watts Voltages

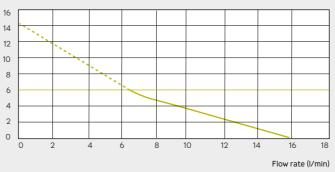
Flow Rate 15L/h

Product Weight 4kg

IP Rating IP20

# Discharge height (m)

220-240 V/50 Hz



# SARICONDENS® Clim Mini

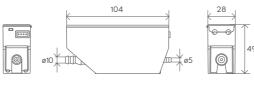
The Sanicondens® Clim Mini has been specifically designed to expel the condensate from air conditioning units.



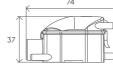
# Why choose this product?

- Designed for air conditioning units
- Very quiet operation

Why not use the Sanicondens Clim Pack to get a neat decorate finish? See opposite.









Discharge Pipework 8.5/10.5mm

Motor Power 22 Watts

Voltages 220-240 V/50 Hz Flow Rate 15L/h

Product Weight

IP Rating

IP20

Vertical suction	Vertical pumping	Horizontal pumping in metres (C)			
in metres (A)	in metres (B)	5			30
	1	10.4	9.1	8.3	7.3
0	2	8.9	7.8	7.0	6.4
0	3	7.9	7.1	6.3	5.8
	4	7.0	6.0	5.3	4.9
	1	8.9	8.3	7.5	5.9
	2	7.8	7.3	6.7	6.1
1	3	6.9	6.7	5.7	5.4
	4	5.9	5.5	4.9	4.4
1.5	1	7.8	7.6	6.9	6.5
	2	7.1	6.6	6.2	5.7
	3	6.5	5.7	5.1	4.8
	4	5.5	4.8	4.2	3.9

# SARICONDENS® Clim Deco 🚱 🗐

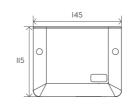




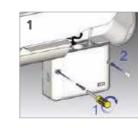
An easy to install, discreet pump to expel the condensate from air conditioning units and refrigeration units.

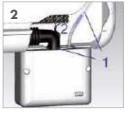
# Why choose this product?

- Designed for air conditioning and refrigeration units
- Prevents dripping
- Very quiet operation
- Easy installation



# Installation diagram





### Discharge Pipework Voltages 220-240 V/50 Hz 8/10mm Motor Power

Flow Rate 12L/h

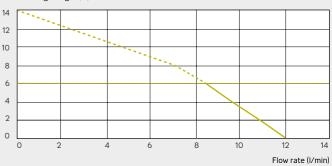
Product Weight 2kg IP Rating IP24

25

12



16 Watts



# SANIALARM®

Product Ref: 1095

The Sanialarm® has a level pressure switch that triggers an alarm fixed on the top of a unit if the volume of water exceeds the maximum allowed level. The alarm emits a continuous warning sound, until it is switched off and the problem rectified.

# Why choose this product?

- Helps protect against flooding
- 80dB buzzer
- Added peace of mind
- Easy and quick installation onto lid of Saniflo unit
- Suitable for new and existing Saniflo installations
- Fits most Saniflo products see product selector for details



# SARIFLO® CLEANSER/DESCALER

Product Ref: 1085


Specifically created for use with Saniflo® units, the cleanser is a concentrated solution for optimum cleaning power and trouble-free maintenance.

# Why choose this product?

- Ideally suited to Saniflo units
- Won't damage septic tanks
- Comes in a 5 litre bottle for multiple applications
- Prolongs unit life and efficiency
- Use more frequently in hard water zones



**Weight** 5.8kg per 5L bottle



# Benefit from our extended warranty



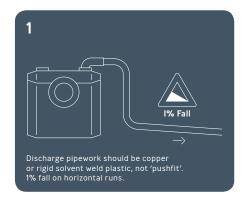
In order to register your 3 year warranty extension, simply go to our website: **saniflo.co.uk** or fill in the warranty registration card inside the box and send it to us by post.

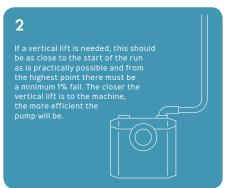
Our 3 year warranty extension is applied to the new versions of Saniflo Up, Sanitop Up, Saniplus Up, Sanipro Up, Sanipack Pro Up, Saniwall Pro Up, Sanivite +, Sanishower + and Sanispeed +.

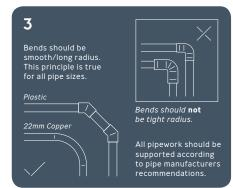
All other Saniflo products have a 2 year warranty period as standard.

# **Correct Saniflo installation?**


# Check out the 10 Golden Rules



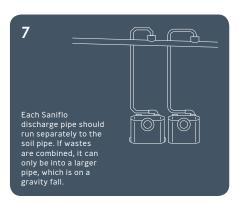


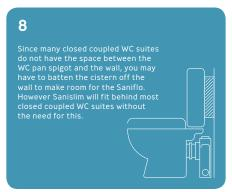



















Macerators may only be used in a dwelling where there is access to a gravity discharging WC (Building Regs G4).







# **COMMERCIAL LIFTING STATIONS**

2017/18



# Saniflo - the facts

Saniflo macerator pumps and lifting stations reduce waste to liquid form and discharge through small-bore pipework to a soil stack or sewer.

This means real economies in labour and structural work by eliminating conventional four inch gravity discharge pipework. Saniflo units activate automatically when the cistern is flushed.

The units are quiet and economic to use and are simply connected to the domestic electrical supply, via an unswitched fused spur. The units are specifically designed for use in damp and steamy conditions and the powerful induction motors are sealed for life.

Thermal overload cut-outs are fitted to help protect them from abuse. Only the highest quality, non-corroding materials and components are used. Moving parts are minimised for maximum reliability and durability.

All our products are designed and manufactured in France and rigorously tested in our factory. We have years of experience in the market, constantly refining and improving our technology and we are confident on their reliability.

As part of the SFA Group, Saniflo are committed to an integrated quality and environmental management system and our business and factory complies with ISO 9001 and ISO 14001.

# Not sure which Saniflo unit to specify?

Lift the flap for a full ready-reference guide as to which of our units is best suited to your specific installation.





## Saniflo Limited

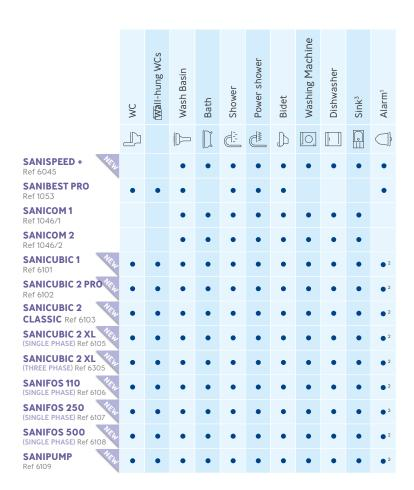
Howard House, The Runway, South Ruislip Middlesex HA4 6SE, United Kingdom

Tel 020 8842 0033 Fax 020 8842 1671 Web www.saniflo.co.uk

As our policy is one of continuous product improvement we reserve the right to alter product specification without notice. All information in this publication is given in good faith. No responsibility can be accepted for any errors, omissions or incorrect assumptions.  $12/17\,31541UK$ 

# PRODUCT SELECTOR

All of our units can be used in any of these situations: Basement, Ground Floor, Upper Floor, Loft/Attic — just choose the right product for your installation...



<sup>&</sup>lt;sup>1</sup> Sanialarm can be fitted to these units if required.

# **CONTENTS**



Our product range has been divided into Domestic and Commercial categories to make it simple to find the product you're looking for, quickly and easily.

		COMMERCIAL
6045	SANISPEED +	4
1053	SANIBEST PRO	5
1046/1	SANICOM 1	6
1046/2	SANICOM 2	7
6101	SANICUBIC 1	8-9
6102	SANICUBIC 2 PRO	10-11
6103	SANICUBIC 2 CLASSIC	12-13
6105	SANICUBIC 2 XL (SINGLE PHASE)	14-15
6305	SANICUBIC 2 XL (THREE PHASE)	16-17
6106	SANIFOS 110 (SINGLE PHASE)	20
6107	SANIFOS 250 (SINGLE PHASE)	21
6108	SANIFOS 500 (SINGLE PHASE)	22
6109	SANIPUMP	23

		ACCESSORIES
1107	4"/100mm ISOLATING VALVE	24
1109	2"/50mm ISOLATING VALVE	24
1108	CARBON AIR FILTER	24

# Our guarantee

Saniflo units are fully guaranteed for up to five years and backed by a nationwide service network of skilled and experienced engineers, see page 27 in 'Pumps and Macerators'.

Technical Advice / Spares: 020 8842 0033 Service Engineer Linkline: 0345 765 0011

Please phone from a landline from the unit location in order to be connected to your local service engineer.

Visit our official website http://repairs.saniflo.co.uk for a full listing of service engineers by geographical area.

Our pumping systems are designed for the disposal of normal organic waste product, water or paper. They are not intended to replace kitchen waste or sanitary waste disposal units. As our policy is one of continuous improvement we reserve the right to alter product specifiction and price without notice. All information in this publication is given in good faith. No responsibility can be accepted for any errors, omissions or incorrect assumptions. Illustrations are diagrammatic and should be regarded only as indicative of technical requirements. All vertical pumping distances are measured from base of unit.

# Saniflo works where convention doesn't.

Because Saniflo products are perfect for unconventional situations where drainage is a problem, you'll be able to say 'yes' to your customers more often. More jobs each month and more revenue for your business.

A bath in the basement, a loo in the loft or a shower under the stairs! Wherever you need access to conventional drainage but there's none close by, Saniflo probably has a product to help you find a solution.

Having brought the macerator concept to the UK almost 40 years ago, we now have a huge range of over 30 products including macerator pumps, lifting stations and integrated sanitaryware; all designed to work with small bore pipework that's easy to install and run to the nearest soil pipe. You'll find they're now very quiet and unobtrusive in operation and with many slim-line models available; easy to hide away.

All our products are designed and manufactured in France and rigorously tested in our factory. We have a wealth of experience in the market – 55 years of continuous development and testing goes into each device – constantly refining and improving our products and we're so confident in their reliability they're **guaranteed for 2 years**.

Saniflo UK also has a national network of over **100 service engineers** available to your customers supporting the product day in day out, meaning worry free installation for plumbers and end users.

All you need to do is think of the possibilities.



ø80/100

 $<sup>^{\</sup>rm 2}$  Sanialarm is fitted to these units as standard.

<sup>&</sup>lt;sup>3</sup> If connected to a kitchen sink, a grease trap must be fitted.

# COMPERCIAL THE (R)EVOLUTION CONTINUES

# **SANIFLO: PLUMBING THE POSSIBILITIES SINCE 1958**

- Removable motors and water level indicators for easy servicing and maintenance
- Positioning, inlet and discharge pipework remain the same
- Easy to disassemble and reassemble

# OUR COMMERCIAL RANGE – EVEN MORE INNOVATIVE FOR EASE OF USE

**NEW** for commercial installations



SANICUBIC® 1
See page 08



SANICUBIC® 2 Pro
See page 10

SANICUBIC® 2 Classic
See page 12



SANICUBIC® 2 XL SINGLE PHASE See page 14

AVAILABLE Q1 2018

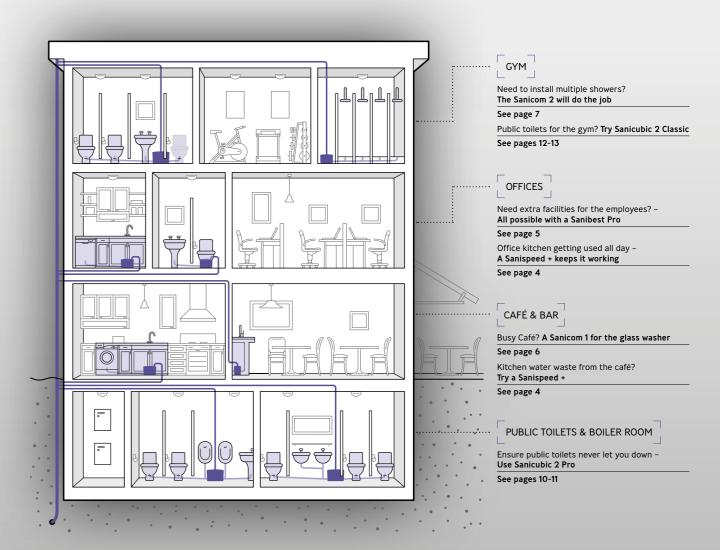
SANDCUBIC® 2 XL

THREE PHASE
See page 16

Tough conditions require tough products and the Saniflo commercial range now has 13 products that are robust enough to perform in some of the most demanding situations.

Having manufactured Saniflo products for over 55 years, no other manufacturer has the years of experience and expertise to produce such a comprehensive range of units for commercial applications.

Think of the possibilities...





# SANISPEED®+ T TO PIN DO TO TO TO

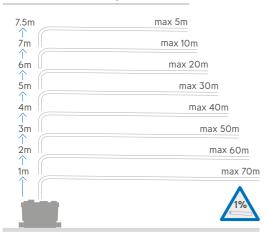
Product Ref: 6045

Ideal for light commercial environments such as small shops, cafés, offices, bars and dental surgeries where grey waste water needs to be disposed of. Sanispeed® + deals with grey water from a shower, basin, bath, bidet, washing machine, dishwasher and sink.

# Why choose this product?

- Ideal for light commercial applications
- Low activation level (95mm)
- Robust motor
- Four inlets two side entries and two cover entries
- Working temperature of 35°C. Will handle up to 75°C for short periods
- Meets European standard EN12050-2
- Carbon filter included to neutralise odours

## Vertical/horizontal performance

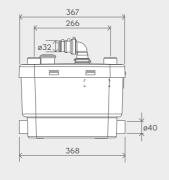


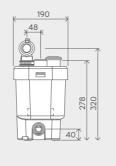












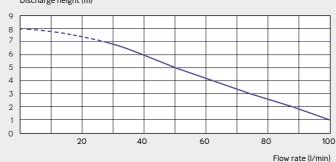
Discharge	Pipework
70	

Motor Power 400 Watts

220-240 V/50 Hz

Working Waste Water Temp 35°C/Max 75°C (intermittent)

# Discharge height (m)



6.4kg

IP Rating

IP44

Inlet Pipework

# 

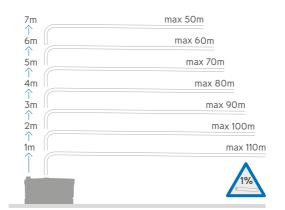
Product Ref: 1053/1

Sanibest® Pro is a heavy duty macerator suitable for heavy usage public or commercial environments. Handles connection to a WC, basin, bidet and shower.

# Why choose this product?

- Ideal for heavy usage applications
- Three inlets two side entries and one cover entry
- Working temperature of 35°C
- Meets European standard EN12050-3

## Vertical/horizontal performance

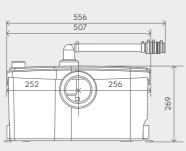


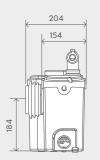




Cover allows easy access to electronic components

Robust blade suitable for heavy usage







Discharge Pipework 32mm

Motor Power 1100 Watts

220-240 V/50 Hz

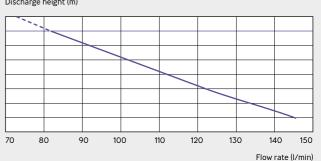
Working Waste Water Temp 35°C

# **Product Weight** 12kg

Inlet Pipework

IP Rating IP44

# Discharge height (m)





# SARICOM® 1 T T T TO THE STATE OF THE

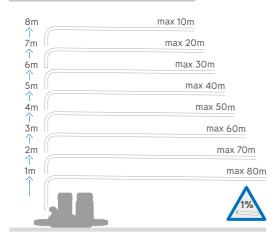
Product Ref: **1046/1** 

Sanicom® 1 is an automatic, powerful lifting station for grey water used in busy commercial environments. Suitable for multiple connections including a basin, bath, shower, bidet, sink, dishwasher and washing machine.

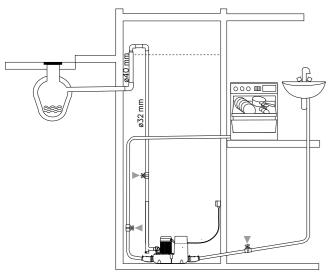
# Why choose this product?

- Ideal for commercial applications e.g. cleaning and catering sinks
- Heavy duty, safe, reliable pump
- Unit operates automatically
- Two 40mm side entries and air vent/connection to exterior
- Working temperature of 35°C
- Will handle up to 90°C for short periods

# Vertical/horizontal performance

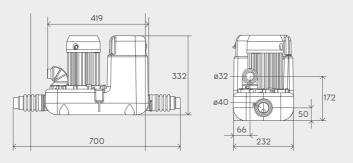


## Connection to soil and vent pipe or drain





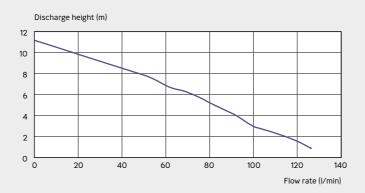




Working Waste Water Temp

Discharge Pipework 32mm	
Motor Power 750 Watts	
Voltages	

35°C/Max 90°C (intermittent) **Product Weight** 12kg Inlet Pipework 220-240 V/50 Hz 40mm Tank Volume IP Rating 10L



you always have continuity of service for your business.

Product Ref: 1046/2

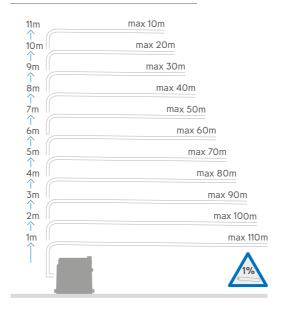
# Why choose this product?

- Ideal for heavy commercial applications
- Safe, reliable pump plus backup motor
- Unit operates automatically
- Two 40mm side entries and air vent/connection to exterior

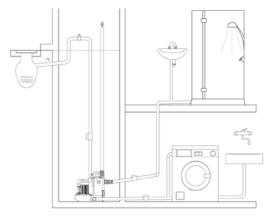
SANICOM® 2 T T TO THE FOREIGN

- Working temperature of 35°C
- Will handle up to 90°C for short periods
- External hard-wired alarm

# Vertical/horizontal performance

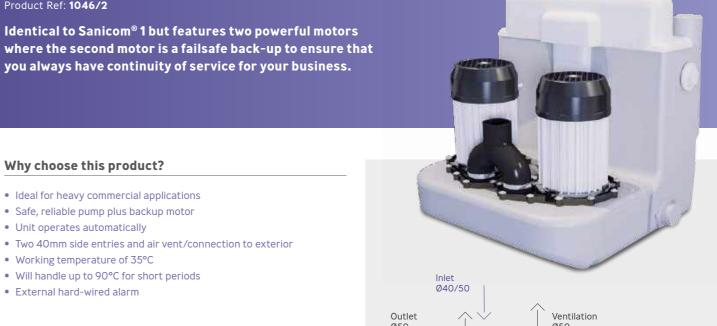


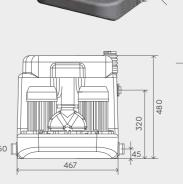
Connection to soil and vent pipe or drain

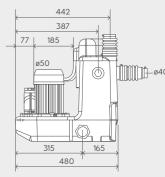




External hard-wired audio visual alarm (3m cable).







Discharge Pipework	
Omm	

**Motor Power** 1500 Watts x 2

220-240 V/50 Hz

Tank Volume

Voltages

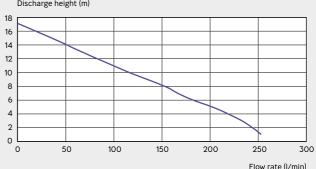
Working Waste Water Temp 35°C/Max 90°C (intermittent)

**Product Weight** 26kg

Inlet Pipework 40 / 50mm

IP Rating

Discharge height (m)



# SANICUBIC® I G T T T T TO T TO T TO T

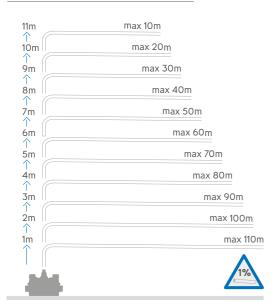
Product Ref: 6101

The Sanicubic® 1 is a robust macerator pump that has been designed for the discharge of waste from up to two WCs plus multiple grey water producing appliances in busy business environments and larger domestic situations.

## Why choose this product?

- Ideal for busy business environments and larger domestic situations
- Tough, reliable macerator pump
- New design with easily removable motor for servicing and maintenance
- Water level indicator unit can be easily removed for maintenance
- External hard wired audio visual alarm
- Features integrated non-return valves
- Centre heights of inlets 140mm
- Working temperature of 35°C. Will handle up to 70°C for short periods. (See Sanicom 1 and 2 for higher temperatures and longer periods)
- Cannot be connected to a Building Management System

# Vertical/horizontal performance







pipework and discharge pipework to isolate the unit in case of the need for service

- see page 24

The Sanicubic tank is fitted with 2 dip tubes; one tube controls motor operation and the other controls the alarm system:

- Long pickup tube (normal operation): as soon as the waste water level in the tank reaches the triggering point in the long tube, the pumping system starts up.
- Short pickup tube (inflow overload operation): if the waste water level in the tank reaches the upper point, a contact is closed and the auxiliary pumping system is triggered. The contact also sets off an audible and visual alarm.

# **IP Ratings**

IP or "Ingress Protection" ratings specify the environmental protection that the product casing provides and are defined by international standards. They are used to explain levels of sealing effectiveness of electrical enclosures against intrusion from foreign bodies e.g. dust, dirt and moisture.

Sanicubic 1 has rating IP67 which gives protection against temporary immersion in water.



External hard-wired audio visual alarm (5m cable).

Discharge Pipework 50mm

Motor Power 1500 Watts

Flow Rate

13m<sup>3</sup>/h

Voltages

220-240 V/50 Hz

Tank Volume

32L

Working Waste Water Temp 35°C/Max 70°C (intermittent)

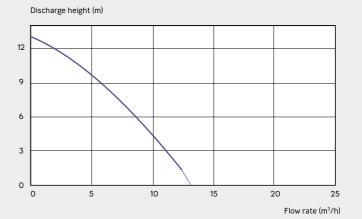
**Product Weight** 20kg

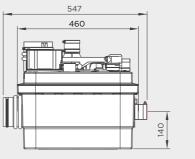
Inlet Pipework

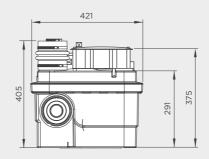
40 / 50 / 100 / 110mm

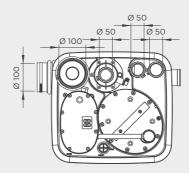
IP Rating

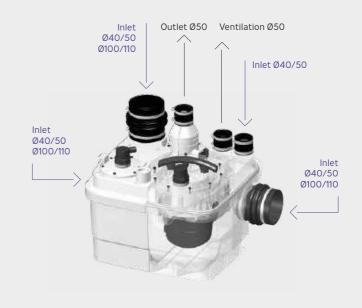
IP67











Remote hard-wired audio visual alarm







# 

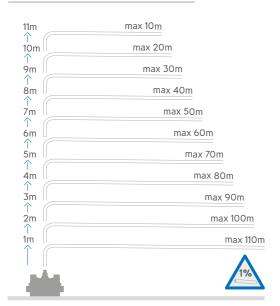
Product Ref: 6102

The Sanicubic® 2 Pro is a high performance macerating pump for commercial use. Contains two separate, load balanced pumps with high performance macerating systems and will operate alternately. In the event of inflow overload, both motors run at the same time, or in the unlikely event that one motor fails, the other one will take over.

## Why choose this product?

- Ideal for busy business environments and larger domestic situations
- Tough, reliable macerator pump
- New design with easily removable motor for servicing and maintenance
- Water level indicator unit can be easily removed for maintenance
- Load balanced twin macerator pumps for a failsafe system
- Alternate activation ensures even wear of motors
- Two alarms for ultimate safety hard-wired alarm plus remote wireless alarm
- Centre height of inlets 140mm
- Working temperature of 35°C. Will handle up to 70°C for short periods. (See Sanicom 1 and 2 for higher temperatures and longer periods)
- IP68 rated
- Can be connected to a Building Management System.

# Vertical/horizontal performance







The Sanicubic tank is fitted with 2 dip tubes; one tube controls motor operation and the other controls the alarm system:

- Long pickup tube (normal operation): as soon as the waste water level in the tank reaches the triggering point in the long tube, the pumping system starts up.
- Short pickup tube (inflow overload operation): if the waste water level in the tank reaches the upper point, a contact is closed and the auxiliary pumping system is triggered. The contact also sets off an audible and visual alarm.

# IP Ratings

IP or "Ingress Protection" ratings specify the environmental protection that the product casing provides and are defined by international standards. They are used to explain levels of sealing effectiveness of electrical enclosures against intrusion from foreign bodies e.g. dust, dirt and moisture.

Sanicubic 2 Pro has rating IP68 which gives protection against continuous submersion in water



Discharge Pipework

**Motor Power** 1500 Watts x 2

Flow Rate

13m<sup>3</sup>/h

Voltages

220-240 V/50 Hz

Tank Volume 45L

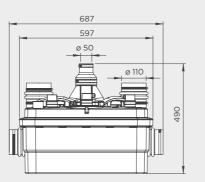
Working Waste Water Temp 35°C/Max 70°C (intermittent)

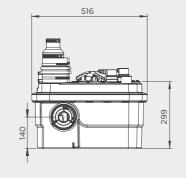
**Product Weight** 

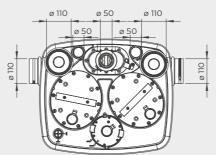
33kg

Inlet Pipework 40 / 50 / 100 / 110mm

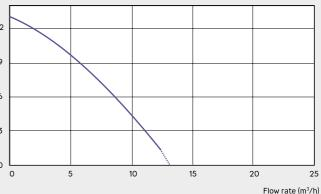
IP Rating

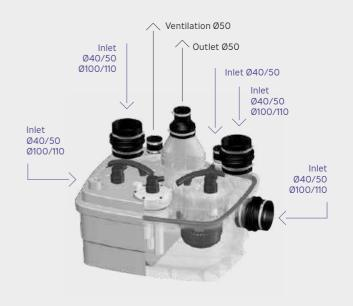


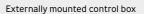


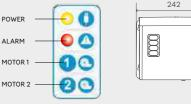


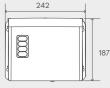
# Discharge height (m)











# Remote wireless alarm







# SANICUBIC® 2 Classic & D T T T T T D D D D D D

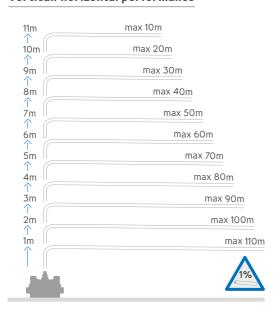
Product Ref: 6103

The Sanicubic® 2 Classic contains two separate, load balanced pumps with high performance macerating systems and will operate alternately. In the event of inflow overload, both motors run at the same time, or in the unlikely event that one motor fails, the other one will take over.

## Why choose this product?

- Ideal for busy business environments and larger domestic situations
- Tough, reliable macerator pump
- New design with easily removable motor for servicing and maintenance
- Water level indicator unit can be easily removed for maintenance
- Load balanced twin macerator pumps for a failsafe system
- Alternate activation ensures even wear of motors
- Two alarms for ultimate safety both hard-wired
- Centre heights of inlets 140mm
- Working temperature of 35°C. Will handle up to 70°C for short periods.
   (See Sanicom 1 and 2 for higher temperatures and longer periods)
- IP68 rated
- Can be connected to a Building Management System

# Vertical/horizontal performance







The Sanicubic tank is fitted with 2 dip tubes; one tube controls motor operation and the other controls the alarm system:

- Long pickup tube (normal operation): as soon as the waste water level in the tank reaches the triggering point in the long tube, the pumping system starts up.
- Short pickup tube (inflow overload operation): if the waste water level in the tank reaches the upper point, a contact is closed and the auxiliary pumping system is triggered. The contact also sets off an audible and visual alarm.

## **IP Ratings**

IP or "Ingress Protection" ratings specify the environmental protection that the product casing provides and are defined by international standards. They are used to explain levels of sealing effectiveness of electrical enclosures against intrusion from foreign bodies e.g. dust, dirt and moisture.

Sanicubic 2 Classic has rating IP68 which gives protection against continuous submersion in water.



Includes hard-wired alarm on externally mounted control box plus secondary hard-wired audio visual alarm with 5m cable, so it can be placed remotely.

Discharge Pipework

\_\_\_\_\_

Motor Power 1500 Watts x 2

Flow Rate

13m<sup>3</sup>/h

**Voltages** 220-240 V/50 Hz

Tank Volume

45L

Working Waste Water Temp 35°C/Max 70°C (Intermittent)

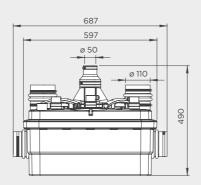
**Product Weight** 

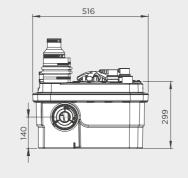
36kg

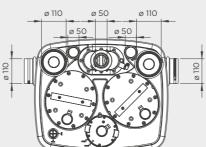
Inlet Pipework 40 / 50 / 100 / 110mm

IP Rating

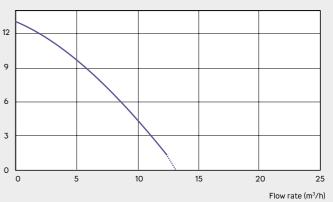
IP68

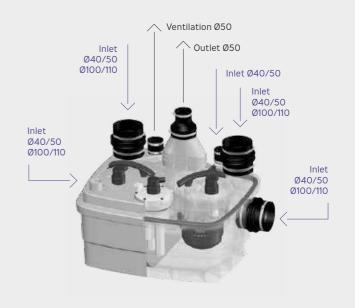


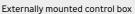


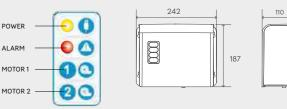


### Discharge height (m)









# Remote wireless alarm







# 

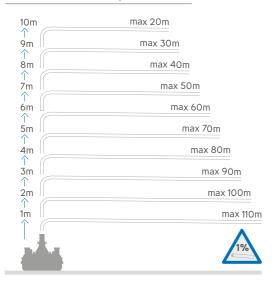
Product Ref: 6105

The Sanicubic® 2 XL is one of our largest lifting stations for commercial use handling up to 40m³/hour of black water via two 2kW pumps. It is easy to install as it stands on the floor and does not need to be positioned below ground.

# Why choose this product?

- Ideal for large volume commercial situations
- Large bore vortex pump which can pump away waste without the need to macerate
- Easily removable motors for servicing and maintenance
- Large 120 litre tank volume
- Easy to install no need to excavate
- Two alarms for ultimate safety both hard-wired
- Two integrated non-return valves and four inlets: 40/50/100/110mm and one inlet 40/50mm
- Centre height of inlets 180mm
- Working temperature of 35°C. Will handle up to 70°C for short periods. (See Sanicom 1 and 2 for higher temperatures and longer periods)
- IP68 rated
- Volt free contact for connection to a Building Management System

# Vertical/horizontal performance



Max pumping height 13m at 0 flow rate



## IP Ratings

IP or "Ingress Protection" ratings specify the environmental protection that the product casing provides and are defined by international standards. They are used to explain levels of sealing effectiveness of electrical enclosures against intrusion from foreign bodies e.g. dust, dirt and moisture.

Note: Isolation valves must be fitted to the

inlet pipework and discharge pipework to

isolate the unit in case of the need for service

Sanicubic 2 XL has rating IP68 which gives protection against continuous submersion in water.



Includes hard-wired alarm on externally mounted control box plus secondary hardwired audio visual alarm with 5m cable, so it can be placed remotely.

## Discharge Pipework

80mm pipework maximum vertical lift 10m. 100mm pipework maximum vertical lift 6m.

Motor Power 2000 Watts x 2

Flow Rate 40m<sup>3</sup>/h

Voltages 220-240 V/50 Hz

## Tank Volume 120L

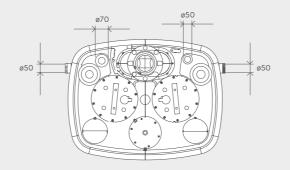
Working Waste Water Temp

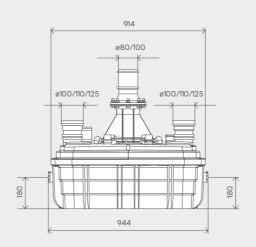
35°C/Max 70°C (Intermittent)

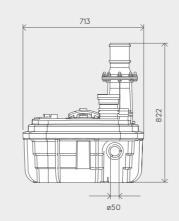
Product Weight 59kg

IP Rating

IP Rating







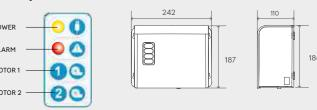
# Discharge height (m) 21 18 15 12 9 6 3

60

Flow rate (m<sup>3</sup>/h)



## Externally mounted control box



### Remote hard-wired audio visual alarm







# SANICUBIC® 2 XL & F T T T A A F D T


Product Ref: 6305

The Sanicubic® 2 XL is one of our largest lifting stations for commercial use handling up to  $55\,\text{m}^3$ /hour of black water via two 3200W pumps. It is easy to install as it stands on the floor and does not need to be positioned below ground.

# Why choose this product?

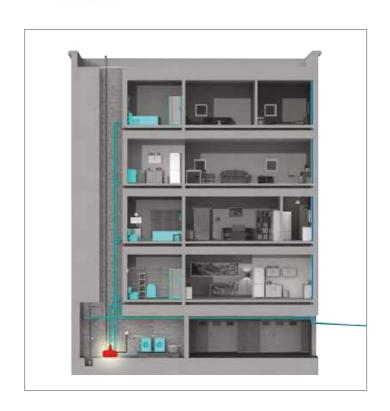
- Ideal for large volume commercial situations
- Large bore vortex pump which can pump away waste without the need to macerate
- Easily removable motors for servicing and maintenance
- Large 120 litre tank volume
- Easy to install no need to excavate
- Two alarms for ultimate safety both hard-wired
- Two integrated non-return valves and four inlets: 40/50/100/110mm and one inlet 40/50mm
- Centre height of inlets 180mm
- Working temperature of 35°C. Will handle up to 70°C for short periods. (See Sanicom 1 and 2 for higher temperatures and longer periods)
- IP68 rated
- Volt free contact for connection to a Building Management System

# Vertical/horizontal performance



Max pumping height 16m at 0 flow rate





# Discharge Pipework

100 mm

Motor Power 3200 Watts x 2

Flow Rate 55m<sup>3</sup>/h

**Voltages** 230-400 V/50 Hz

# Tank Volume

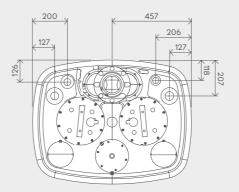
120L

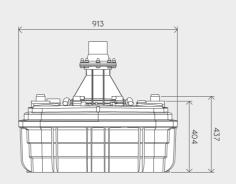
## Working Waste Water Temp 35°C/Max 70°C (Intermittent)

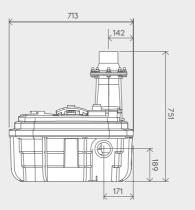
Product Weight

60kg

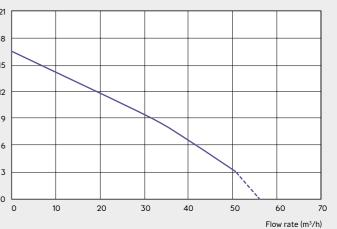
IP Rating





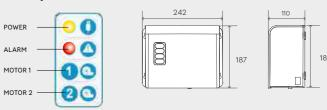


# Discharge height (m)





## Externally mounted control box



### Remote hard-wired audio visual alarm







17

# THE (R)EVOLUTION CONTINUE

# **ALLOWS A PUMPING STATION TO BE SITED:**

- Below ground
- External to a building
- Where the drainage is too low for the sewer
- Where the drainage is too low for a surface mounted pumping station

Automatic underground pumping stations for the collection and lifting of domestic sewerage and waste water



SANIFOS® 250 SANIFOS® 500

See page 22

- Sanifos range has both one and two pump products
- Single and three phase versions
- Powerful automatic motors with quiet operation
- Easy handling for installation below ground level

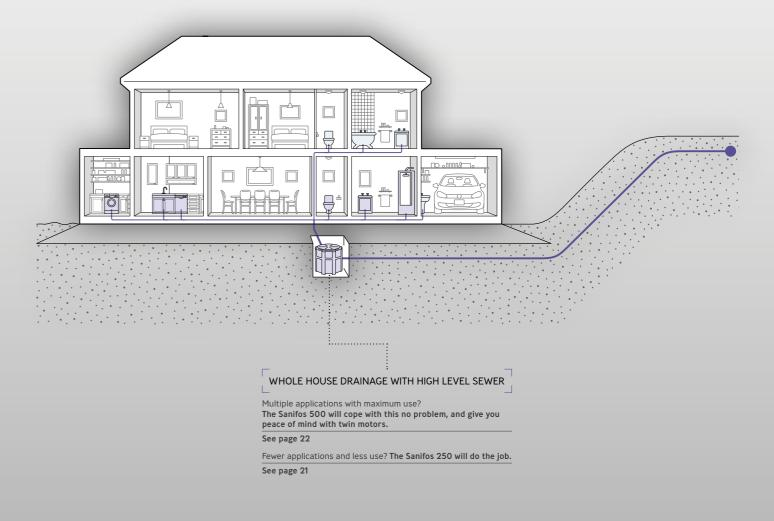


- Waste water pump with cutting system
- Externally fitted float switch
- Quiet operation



With over **55 years of designing and manufacturing** both domestic and commercial macerators and pumps, Saniflo has all the credentials to produce our new range of underground pump stations.

This new range includes our submersible drainage pump and our largest lifting stations that can be used for pumping residential and commercial waste water from flats, plants or public buildings.





# 

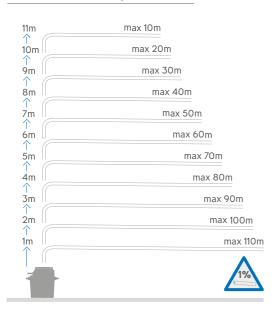
Product Ref: 6106

An automatic lifting station that can be used for pumping residential or industrial waste water when the sewer is at too high a level for natural gravity drainage.

## Why choose this product?

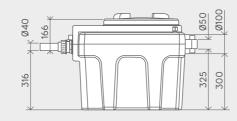
- Designed for drainage of a single dwelling incorporating WC, bathroom, kitchen, utility room.
- Single grinder pump with float activation method
- Robust cutting blades to prevent clogging
- 110 litre storage tank
- Powerful automatic motor with guiet operation
- Easy handling for installation below ground level

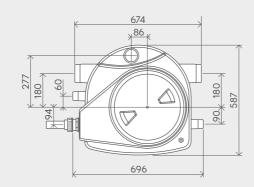
# Vertical/horizontal performance



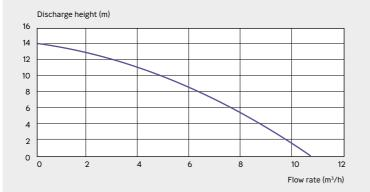
Max pumping height 14m at 0 flow rate







Discharge Pipework	Working Waste Water Temp
40 / 50mm	70°C (max 5 minutes)
Motor Power	Flow Rate
1500 Watts	11m <sup>3</sup> /hour
<b>Voltages</b>	Inlet Pipework
220-240 V/50 Hz	50 / 40 / 100 / 110 / 125mm
Tank Volume	IP Rating
110L	IP68



# 

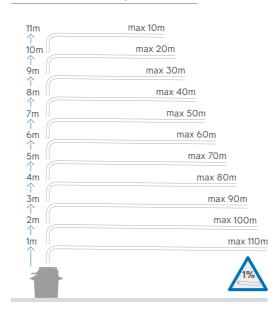
Product Ref: 6107

An automatic lifting station that can be used for pumping residential or industrial waste water when the sewer is at too high a level for natural gravity drainage.

# Why choose this product?

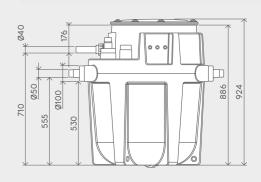
- Designed for drainage of a single dwelling incorporating WC, bathroom, kitchen, utility room.
- Single grinder pump with float activation method
- Robust cutting blades to prevent clogging
- 250 litre storage tank
- Powerful automatic motor with quiet operation
- Easy handling for installation below ground level

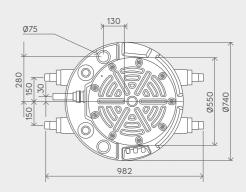
# Vertical/horizontal performance



Max pumping height 14m at 0 flow rate







Motor Power	Flow Rate
40 / 50mm	70°C (max 5 minutes)
Discharge Pipework	Working Waste Water Temp

1500 Watts
Voltages

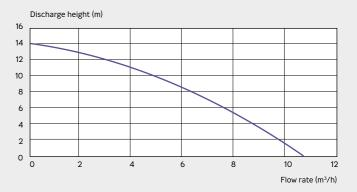
220-240 V/50 Hz

Tank Volume
250L

11m<sup>3</sup>/hour Inlet Pipework 50 / 40 / 100 / 110 / 125mm

21

IP Rating IP68



# SANIFOS® 500 FOTTO FOTO COLOR

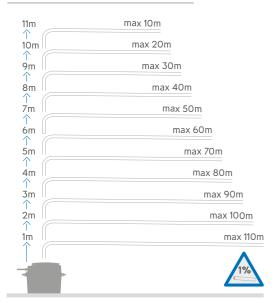
Product Ref: 6108

A dual motor lifting station that can be used for pumping residential or industrial waste water when the sewer is at too high a level for natural gravity drainage.

## Why choose this product?

- Designed for drainage of a single dwelling with multiple storeys, incorporating WC, bathroom, kitchen and utility room.
- Contains two separate load balanced pumps with high performance macerating systems that will operate alternately for a failsafe system.
- In the event of inflow overload, both motors run at the same time, or in the unlikely event that one motor fails, the other one will take over.
- Alternate activation ensures even wear of motors
- Robust cutting blades to prevent clogging
- 500 litre storage tank
- Powerful automatic motors with quiet operation
- Easy handling for installation below ground level

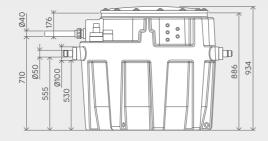
# Vertical/horizontal performance

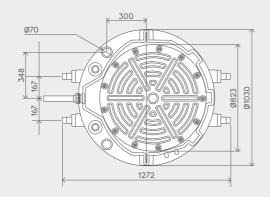


# Max pumping height 14m at 0 flow rate







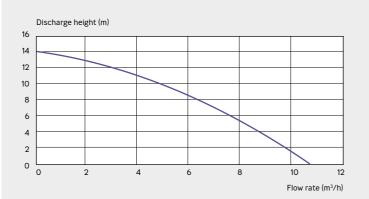


Discharge Pipework 40 / 50mm	
Motor Power 1500 Watts x 2	
Voltages 220-240 V/50 Hz	
Tank Volume	

500L



Working Waste Water Temp



# SANIPUMP® & F T T T A P D T A P

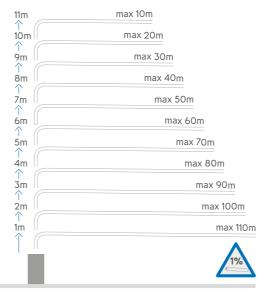
Product Ref: 6109

A submersible sump pump with macerator blades for use in domestic and commercial situations. The ideal solution for waste water and sewage disposal from underground pits and tanks.

## Why choose this product?

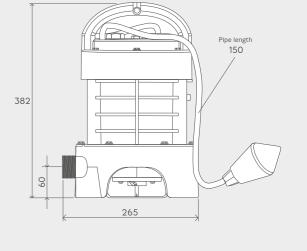
- Black water pump for use with WC, bathrooms, kitchens and utility rooms
- Can also be used for grey water when pumping away from a pit or flood water situation
- Compact in design, easy to install and ready to use
- Automatic motor with float system activation
- Robust macerator cutting system

## Vertical/horizontal performance

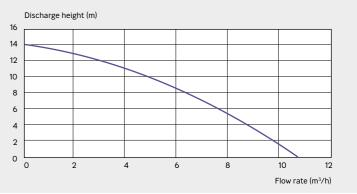


# Max pumping height 14m at 0 flow rate





Discharge Pipework	Working Waste Water Temp
40 / 50mm	35°C/Max 70°C (intermittent)
Motor Power 1500W	Flow Rate 11m³/hour
<b>Voltages</b>	IP Rating
220-240 V/50Hz	IP68



23

# SANIFLO® ISOLATING VALVES

Product Ref: 2" 1109 / 4" 1107

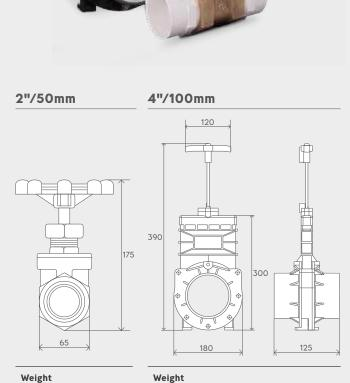
Designed for use with the Sanicubic® range, isolating valves allow you to carry out maintenance on lifting stations easily, quickly and without restrictions.

Available in 2"/50mm and 4"/100mm sizes.

# Why choose this product?

- Allows convenient maintenance
- Designed specifically for use with the Sanicubic range





1.86kg

# SARIFLO® CARBON AIR FILTER

Product Ref: 1108

For use with waste water and sewerage pumping systems where a vent to the atmosphere is not possible. Contains an activated carbon filter ideal for removing unpleasant odours and gaseous contaminates from an air stream. Also allows two-way air passage to enable the pump unit to breathe.

# Why choose this product?

- Ideal for use with waste water pumping systems where waste water is extremely hot i.e. commercial dishwashers, glasswashers etc.
- Active carbon filter
- Neutralises unpleasant odours
- Allows pump units to breathe



Weight 0.66kg

1.44kg

W 155mm / D 125mm / H125mm